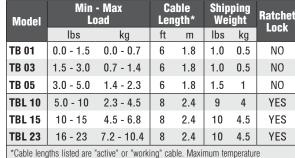
Series TB / TBL

TB 05

## **Spring Retractable Tool Balancers** Series TB / TBL

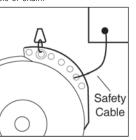
- Balances the weight of assembly tools, making them nearly weightless
- Increases productivity by keeping tools positioned for immediate use with minimal operator motion
- Reduces tool damage by preventing tools from being accidentally dropped
- Reduces operator fatigue and improves safety and ergonomic

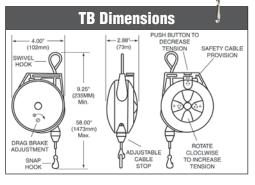


"Gable lengths listed are "active" or "working" cable. Maximum temperature 150 °F (65 °C).

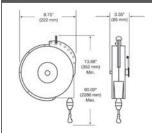
Strongly recommended, secondary steel cable or steel link chain. Prevents balancer from accidental fall. Balancers have extra holes for cable or chain.

Overhang Cable (not included)						
Model No.	Length					
600605-3	3.0 ft / 91.5 cm					
600605-5	5.0 ft / 152.4 cm					
Safety Cable/Chain (not included)						
600603*	1.0 ft / 30.5 cm					
600604**	1.0 ft / 30.5 cm					
Cables can be combined for added length *Nylon covered steel cable (1-6 lbs models) **Steel link chain (10-23 lbs models)						





## **TBL Dimensions**



## Bumper - S602413 Included with each

**TBL 10** 

model. Safety Clip - 261241 Bright zinc plated steel

cable and safety latch for tool attachment and other uses. Measures 2.375" (60 mm) long. Included with each model.

## **Adjustable Bumpers**

Refer to page 26 for cord reel bumpers. Partial List - Visit Reelcraft.com for a complete list.

REELCRAFT

When ordering, advise the part number, reel model, and the hose I.D. and O.D. Refer to Reelcraft.com for dimensions. **NOTE:** To order hose bumper with stainless steel hardware, change part number from HR to HS (not available with all models).

Part	For Reel Series	Hose / Cord O.D.	Hose I.D.		Weight		Overall Diameter	
Number	rui neel selles	in (mm)	in	mm	lbs	kg	in	mm
1-HR1004-A	4000 / 5000 / RT400 / L4500 / L5000 / DP	.438 (11)625 (16)	1/4	6	.24	.10	<b>2</b> <sup>1</sup> / <sub>2</sub>	64
1-HR1004	4000 / 5000 / RT400 / RT600	.625 (16)749 (19)	3/8	10	.25	.11	<b>2</b> <sup>1</sup> / <sub>2</sub>	64
1-HR1004-3	7000 / 80000 / RT800 / 5000 / D80000 / DP	.625 (16)749 (19)	3/8	10	.24	.10	3	73
2-HR1004-3	5000 / 5005 / 7000 / 80000 / RT800 / DP	.750 (19) - 1.05 (27)	1/2 or 3/8	13 or 10	.23	.10	3	73
3-HR1004-3	7000 / 80000 / L7000	1.06 (27) - 1.38 (35)	3/4	19	.32	14	3	73
8-HR1004-3	TW5000 / TW7000 / TW80000	.530 (13) twin	1/4 twin	6	.24	.10	3	73
600521	TH80000 / TW80000 / TH7000	.680 (17) twin	3/8 twin	10	.45	.20	<b>3</b> <sup>1</sup> / <sub>2</sub>	89
600522	TH80000	.810 (21) twin	1/2 twin	13	.49	.22	<b>3</b> <sup>1</sup> /2	89
2-HR1005	E9000	.750 (19) - 1.05 (27)	1/2	13	.95	.43	<b>3</b> <sup>1</sup> /2	89
3-HR1005	E9000 / FE9000 / SD	1.06 (27) - 1.38 (35)	3/4	19	.95	.43	<b>3</b> <sup>1</sup> /2	89
4-HR1005	D80000 / E9000 / FE9000 / SD	1.39 (35) - 1.55 (39)	1	25	.81	.36	<b>3</b> <sup>1</sup> /2	89
S600547-1	FE9500 / FF9500	1.55 (39) - 1.75 (44)	11/4	32	.70	.31	<b>3</b> <sup>3</sup> /4	95
S600547-2	FE9600 / FF9600	1.75 (44) - 2.03 (52)	1 <sup>1</sup> /2	38	.57	.25	33/4	95